

10

COMMUNITY REPORTS TRANSACTIONS

GREEN COMMUNITY

6

Þ



Lowest

Transfer

The lowest transfer

recorded was a 1 BR in

AED 960

No. Of Transfers

12

In Green Community, there were 12 transfers registered at the Dubai Land Department during this month. Highest Transfer

аед 8.35 м

In accordance with the data collected, the highest transfer registered was a 4 BR in Green Community West that sold for AED 8,350,000.

OUR ACTIVE BUYER REQUIREMENTS



Northwest Apartments 5 A that sold for AED 960,000.



Currently, the average sales price in Green Community is AED 1,405,000. The average price per sq.ft. is AED 973.

1.4

AED

Average Sale Price (VILLAS & TOWNHOUSES) AED 6.45

Currently, the average sales price in Green Community is AED 6,451,000. The average price per sq.ft. is AED 1,335.

79+

A "Green Buyer" refers to an individual who has expressed a keen interest in purchasing a property within the subject community and has been registered on our CRM system as a "qualified buyer" within the last two months. "Green Buyers" also include buyers who have been registered in the past but who have become actively engaged in the viewing process within the last two-month period.

Green Community West - BUDGET AED 6,300,000

Bungalow | 4 Bedroom | Internal Location

Green Community West - BUDGET AED 8,000,000

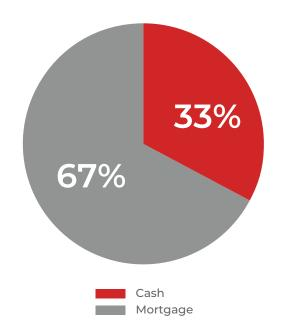
Family Villa | 5 Bedroom | Standard, Internal

Green Community West - BUDGET AED 11,000,000

Luxury Villa | 6 Bedroom | Standard, Large Plot

MORTGAGE VS CASH TRANSACTIONS

Al Barari83%17%Palm Jumeirah (V)78%22%Mira Oasis76%24%JBR75%25%Palm Jumeirah (A)67%33%Jumeirah Islands67%33%Downtown Dubai65%35%Dubai Marina63%37%Dubai Hills Estate61%39%Victory Heights60%40%JGE54%46%The Greens / The Views47%53%Damac Hills59%53%Jumeirah Village Triangle30%70%Jumeirah Village Triangle30%70%Jumeirah Park25%75%Al Furjan25%75%Arabian Ranches 217%83%Mira14%86%The Springs13%87%Mudon12%88%	Community	Cash	Mortgages
Mira Oasis76%24%JBR75%25%Palm Jumeirah (A)67%33%Jumeirah Islands67%33%Downtown Dubai65%35%Dubai Marina63%37%Dubai Hills Estate61%39%Victory Heights60%40%JGE54%46%The Greens / The Views47%53%Damac Hills41%59%Green Community33%67%Jumeirah Village Triangle30%70%Town Square28%72%Al Furjan25%75%Jumeirah Park25%75%Arabian Ranches 217%83%Mira14%86%The Springs13%87%	Al Barari	83%	17%
JBR75%25%JBR75%25%Palm Jumeirah (A)67%33%Jumeirah Islands67%35%Downtown Dubai65%35%Dubai Marina63%37%Dubai Marina63%37%Dubai Hills Estate61%39%Victory Heights60%40%JGE54%46%The Greens / The Views47%53%Damac Hills41%59%The Meadows41%59%Green Community33%67%Jumeirah Village Triangle30%70%Town Square28%72%Al Furjan25%75%Jumeirah Park25%75%Arabian Ranches19%81%Arabian Ranches 217%83%Mira14%86%The Springs13%87%	Palm Jumeirah (V)	78%	22%
Palm Jumeirah (A)67%33%Jumeirah Islands67%33%Downtown Dubai65%35%Dubai Marina63%37%Dubai Hills Estate61%39%Victory Heights60%40%JGE54%46%The Greens / The Views47%53%Damac Hills41%59%The Meadows41%59%Green Community33%67%Jumeirah Village Triangle30%70%Town Square28%72%Al Furjan25%75%Jumeirah Park25%75%Arabian Ranches 217%83%Mira14%86%The Springs13%87%	Mira Oasis	76%	24%
Jumeirah Islands67%33%Jumeirah Islands67%33%Downtown Dubai65%35%Dubai Marina63%37%Dubai Hills Estate61%39%Victory Heights60%40%JGE54%46%The Greens / The Views47%53%Damac Hills41%59%The Meadows41%59%Green Community33%67%Jumeirah Village Triangle30%70%Town Square28%72%Al Furjan25%75%Jumeirah Park25%75%Arabian Ranches19%81%Arabian Ranches 217%83%Mira14%86%The Springs13%87%	JBR	75%	25%
Downtown Dubai65%35%Dubai Marina63%37%Dubai Hills Estate61%39%Victory Heights60%40%JCE54%46%The Greens / The Views47%53%Damac Hills41%59%The Meadows41%59%Green Community33%67%Jumeirah Village Triangle30%70%Town Square28%72%Al Furjan25%75%Jumeirah Park25%75%Arabian Ranches 217%83%Mira14%86%The Springs13%87%	Palm Jumeirah (A)	67%	33%
Dubai Marina63%37%Dubai Marina63%37%Dubai Hills Estate61%39%Victory Heights60%40%JGE54%46%The Greens / The Views47%53%Damac Hills41%59%The Meadows41%59%Green Community33%67%Jumeirah Village Triangle30%70%Town Square28%72%Al Furjan25%75%Jumeirah Park25%75%The Lakes19%81%Arabian Ranches 217%83%Mira14%86%The Springs13%87%	Jumeirah Islands	67%	33%
Dubai Hills EstateDifferenceDubai Hills Estate61%39%Victory Heights60%40%JCE54%46%The Greens / The Views47%53%Damac Hills41%59%The Meadows41%59%Green Community33%67%Jumeirah Village Triangle30%70%Town Square28%72%Al Furjan25%75%Jumeirah Park25%75%The Lakes19%81%Arabian Ranches 217%83%Mira14%86%The Springs13%87%	Downtown Dubai	65%	35%
Victory Heights60%40%JCE54%46%The Greens / The Views47%53%Damac Hills41%59%The Meadows41%59%Green Community33%67%Jumeirah Village Triangle30%70%Town Square28%72%Al Furjan25%75%Jumeirah Park25%75%The Lakes19%81%Arabian Ranches 217%83%Mira14%86%The Springs13%87%	Dubai Marina	63%	37%
JCE54%46%The Greens / The Views47%53%Damac Hills41%59%The Meadows41%59%Green Community33%67%Jumeirah Village Triangle30%70%Town Square28%72%Al Furjan25%75%Jumeirah Park25%75%The Lakes19%81%Arabian Ranches 217%83%Mira14%86%The Springs13%87%	Dubai Hills Estate	61%	39%
The Greens / The Views47%53%Damac Hills41%59%The Meadows41%59%Green Community33%67%Jumeirah Village Triangle30%70%Town Square28%72%Al Furjan25%75%Jumeirah Park25%75%The Lakes19%81%Arabian Ranches 217%83%Mira14%86%The Springs13%87%	Victory Heights	60%	40%
Damac Hills41%59%The Meadows41%59%Green Community33%67%Jumeirah Village Triangle30%70%Town Square28%72%Al Furjan25%75%Jumeirah Park25%75%The Lakes25%75%Arabian Ranches 217%83%Mira14%86%The Springs13%87%	JGE	54%	46%
The Meadows41%59%Green Community33%67%Jumeirah Village Triangle30%70%Town Square28%72%Al Furjan25%75%Jumeirah Park25%75%The Lakes25%75%Arabian Ranches19%81%Arabian Ranches 217%83%Mira14%86%The Springs13%87%	The Greens / The Views	47%	53%
Green Community33%67%Jumeirah Village Triangle30%70%Town Square28%72%Al Furjan25%75%Jumeirah Park25%75%The Lakes25%75%Arabian Ranches19%81%Arabian Ranches 217%83%Mira14%86%The Springs13%87%	Damac Hills	41%	59%
Jumeirah Village Triangle 30% 70% Town Square 28% 72% Al Furjan 25% 75% Jumeirah Park 25% 75% The Lakes 25% 75% Arabian Ranches 19% 81% Mira 14% 86% The Springs 13% 87%	The Meadows	41%	59%
Town Square 28% 72% Al Furjan 25% 75% Jumeirah Park 25% 75% The Lakes 25% 75% Arabian Ranches 19% 81% Arabian Ranches 2 17% 83% Mira 14% 86% The Springs 13% 87%	Green Community	33%	67%
Al Furjan25%75%Jumeirah Park25%75%The Lakes25%75%Arabian Ranches19%81%Arabian Ranches 217%83%Mira14%86%The Springs13%87%	Jumeirah Village Triangle	30%	70%
Jumeirah Park 25% 75% The Lakes 25% 75% Arabian Ranches 19% 81% Arabian Ranches 2 17% 83% Mira 14% 86% The Springs 13% 87%	Town Square	28%	72%
The Lakes 25% 75% Arabian Ranches 19% 81% Arabian Ranches 2 17% 83% Mira 14% 86% The Springs 13% 87%	Al Furjan	25%	75%
Arabian Ranches19%81%Arabian Ranches 217%83%Mira14%86%The Springs13%87%	Jumeirah Park	25%	75%
Arabian Ranches 2 17% 83% Mira 14% 86% The Springs 13% 87%	The Lakes	25%	75%
Mira 14% 86% The Springs 13% 87%	Arabian Ranches	19%	81%
The Springs 13% 87%	Arabian Ranches 2	17%	83%
	Mira	14%	86%
Mudon 12% 88%	The Springs	13%	87%
	Mudon	12%	88%



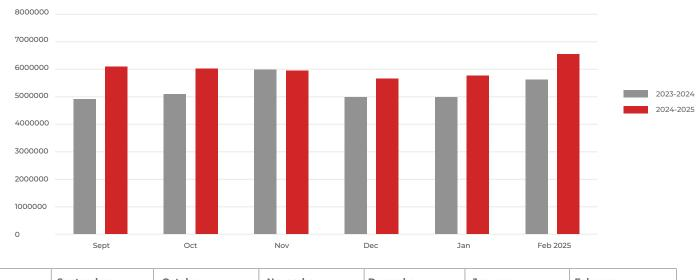
In Green Community, 67% of transferred sales involved mortgage financing, whereas 33% were completed by cash buyers.

AVERAGE LOAN TO VALUE



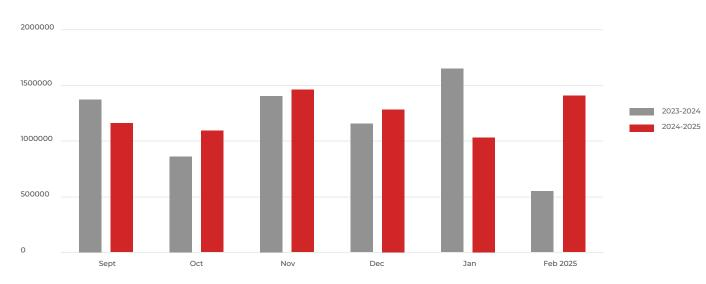
Green Community

Community LT	ΓV
Palm Jumeirah (V) 50) %
Al Barari 53	3%
The Meadows 61	1%
Arabian Ranches 2 64	4%
Jumeirah Islands 65	5%
Jumeirah Park 66	5%
Victory Heights 66	5%
JBR 68	3%
Palm Jumeirah (A) 70	0%
Jumeirah Village Triangle 71	1%
Arabian Ranches 71	1%
Downtown Dubai 72	2%
Al Furjan 72	2%
Damac Hills 73	3%
The Lakes 73	3%
Dubai Hills Estate 73	3%
The Greens / The Views 73	3%
JGE 74	4%
Dubai Marina 76	5%
The Springs 76	5%
Green Community 78	3%
Mudon 79	9%
Mira Oasis 80	0%
Mira 81	1%
Town Square 83	3%



	September	October	November	December	January	February
2023-2024	AED 4,849,964.00	AED 5,025,000.00	AED 5,900,000.00	AED 4,920,000.00	AED 4,907,344.00	AED 5,537,500.00
2024-2025	AED 6,007,136.00	AED 5,938,750.00	AED 5,859,995.00	AED 5,578,750.00	AED 5,681,125.00	AED 6,451,000.00

TRAILING 6 MONTH AVERAGE PRICE - APARTMENTS



	September	October	November	December	January	February
2023-2024	AED 1,370,000.00	AED 858,333.00	AED 1,401,667.00	AED 1,152,000.00	AED 1,647,083.00	AED 547,500.00
2024-2025	AED 1,156,000.00	AED 1,089,250.00	AED 1,459,000.00	AED 1,281,000.00	AED 1,029,000.00	AED 1,405,000.00

RECENTLY SOLD IN GREEN COMMUNITY -



Green Community West **SOLD FOR AED 5,700,000** BUNGALOW | BACK TO BACK 4 BEDROOMS + MAIDS



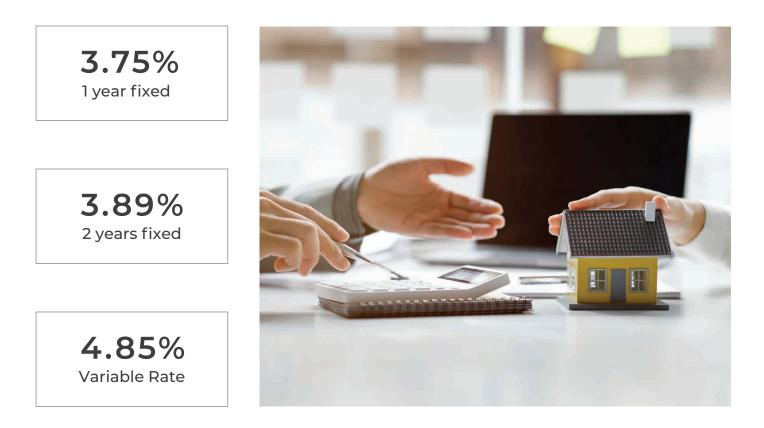
Green Community West **SOLD FOR AED 5,650,000** VILLA | COMMUNITY VIEW 4 BEDROOMS



Green Community East SOLD FOR AED 4,760,000 BUNGALOW | COMMUNITY VIEW 3 BEDROOMS

ESPACE MORTGAGE SERVICES

At Espace Mortgage Services, we work hard on your behalf, providing a high-quality, flexible service to get you the best mortgage deal possible to suit your needs, while giving you the guidance you need. Discover the best mortgage products available in Dubai right now.



FEATURED LISTING EXCLUSIVE





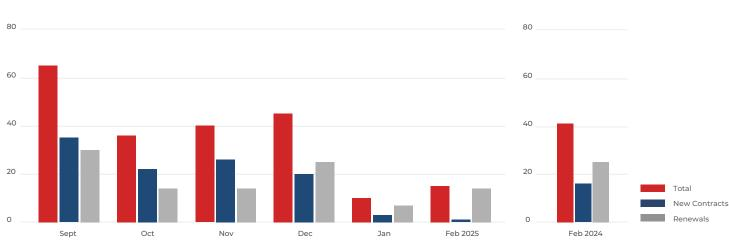


- 4 Bedroom + Maids
- BUA: 4,200 Sqft
- Plot: 9,795 Sqft

ESPACE

REAL ESTATE

- Bungalow
- Huge Plot
- Upgraded



TRAILING 6 MONTH RENTAL TRANSACTIONS

2024-2025	September	October	November	December	January	February
Total	65	36	40	45	10	15
New contracts	35	22	26	20	3	1
Renewals	30	14	14	25	7	14



+971 4 306 9999 info@espace.ae espace.ae