

11



## EMIRATES LIVING LAKES



No. Of Transfers

4

In The Lakes, there were 4 transfers registered at the Dubai Land Department during this month. Highest Transfer



In accordance with the data collected, the highest transfer registered was a villa in Hattan 2 that sold for AED 37,000,000.



аед 5.2 м

The lowest transfer recorded was a 3 BR in Zulal 3 that sold for AED 5,200,000. Average Sale Price

аед 13.9 м

Currently, the average sales price in The Lakes is AED 13,932,500. The average price per sq.ft. is AED 2,040.

#### OUR ACTIVE BUYER REQUIREMENTS -



# 204 +

A "Green Buyer" refers to an individual who has expressed a keen interest in purchasing a property within the subject community and has been registered on our CRM system as a "qualified buyer" within the last two months. "Green Buyers" also include buyers who have been registered in the past but who have become actively engaged in the viewing process within the last two-month period.

#### DEEMA - BUDGET AED 9,000,000

Any Type | 3 BR | Away From Road

#### ANY - BUDGET AED 8,000,000

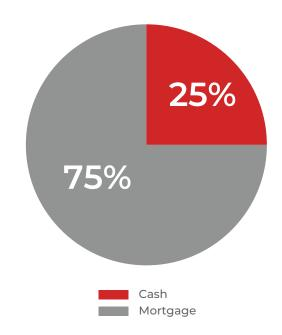
Type B End | 3 BR | Upgraded & VoT

#### MAEEN - BUDGET AED 7,000,000

Any End-Unit | 3 BR | Upgraded & VoT

## MORTGAGE VS CASH TRANSACTIONS

Community	Cash	Mortgages
Al Barari	83%	17%
Palm Jumeirah (V)	78%	22%
Mira Oasis	76%	24%
JBR	75%	25%
Palm Jumeirah (A)	67%	33%
Jumeirah Islands	67%	33%
Downtown Dubai	65%	35%
Dubai Marina	63%	37%
Dubai Hills Estate	61%	39%
Victory Heights	60%	40%
JGE	54%	46%
The Greens / The Views	47%	53%
Damac Hills	41%	59%
The Meadows	41%	59%
Green Community	33%	67%
Jumeirah Village Triangle	30%	70%
Town Square	28%	72%
Al Furjan	25%	75%
Jumeirah Park	25%	75%
The Lakes	25%	75%
Arabian Ranches	19%	81%
Arabian Ranches 2	17%	83%
Mira	14%	86%
The Springs	13%	87%
Mudon	12%	88%



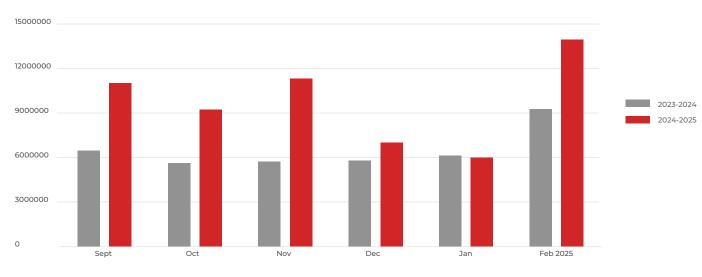


## AVERAGE LOAN TO VALUE



The Lakes **73%** 

Community	LTV
Palm Jumeirah (V)	50%
Al Barari	53%
The Meadows	61%
Arabian Ranches 2	64%
Jumeirah Islands	65%
Jumeirah Park	66%
Victory Heights	66%
JBR	68%
Palm Jumeirah (A)	70%
Jumeirah Village Triangle	71%
Arabian Ranches	71%
Downtown Dubai	72%
Al Furjan	72%
Damac Hills	73%
The Lakes	73%
Dubai Hills Estate	73%
The Greens / The Views	73%
JGE	74%
Dubai Marina	76%
The Springs	76%
Green Community	78%
Mudon	79%
Mira Oasis	80%
Mira	81%
Town Square	83%



	September	October	November	December	January	February
2023-2024	AED 6,444,333.00	AED 5,598,178.00	AED 5,717,857.00	AED 5,766,667.00	AED 6,112,500.00	AED 9,250,000.00
2024-2025	AED 11,012,500.00	AED 9,229,286.00	AED 11,285,000.00	AED 6,985,000.00	AED 5,975,000.00	AED 13,932,500.00

#### RECENTLY SOLD IN THE LAKES



Deema 4 Sold for aed 7,530,000 Villa 3 bedrooms Zulal 3 SOLD FOR AED 5,200,000 VILLA | COMMUNITY VIEW 3 BEDROOMS Maeen 2 SOLD FOR AED 6,000,000 VILLA | COMMUNITY VIEW 3 BEDROOMS

#### ESPACE MORTGAGE SERVICES

At Espace Mortgage Services, we work hard on your behalf, providing a high-quality, flexible service to get you the best mortgage deal possible to suit your needs, while giving you the guidance you need. Discover the best mortgage products available in Dubai right now.



**3.89%** 2 years fixed



## FEATURED LISTING

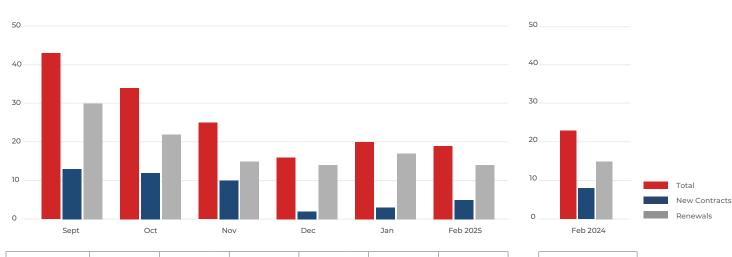






- 3 Bedroom + Maids + Study •
- BUA: 3,779 Sqft .
- Plot: 6,000 Sqft •

- Type 5
- **Community View**
- **Fully Upgraded**



### TRAILING 6 MONTH RENTAL TRANSACTIONS

2024-2025	September	October	November	December	January	February
Total	43	34	25	16	20	19
New contracts	13	12	10	2	3	5
Renewals	30	22	15	14	17	14



**-38**%

**-7**%

8

15



